KILGORE COLLEGE

QUALITY ENHANCEMENT PLAN
Student Survey Results

Prepared by the Office of Insitutional Research
April 25, 2007

Quality Enhancement Plan
Student Survey Results

1. Aspects that are important to students for their ability to learn in an educational setting.

Below items are ranked from the highest to the lowest (based on average)

	Count	Sum	Average
ITEM4 Feedback from your instructors	371	2566	6.92
ITEM1 Assignments that can be applied to daily life	371	2452	6.61
ITEM7 Lecture presentation materials (Powerpoints, handouts, etc.)	368	2262	6.15
ITEM5 In-class group activities and discussions	367	2194	5.98
ITEM2 Assignments that promote critical thinking	371	2095	5.65
ITEM9 Student-student interaction during class	369	2035	5.51
ITEM10 Smaller class size	371	2018	5.44
ITEM8 Student-instructor interaction outside of class	370	1880	5.08
ITEM6 Interaction with faculty and students through an on-line tool (e-mail, on-line discussion, bulletin board, chat room)	368	1534	4.17
ITEM3 Out-of-class group assignments or discussions	368	1405	3.82

2. Practical skills that would help students learn.

Budgeting and management of personal finances skills

	Frequency	Percent
0 No	415	60.0
1 Yes	277	40.0
Total	692	100.0

Budgeting and management of personal finances skills



Computer skills

	Frequency	Percent
0 No	346	50.0
1 Yes	346	50.0
Total	692	100.0

Computer skills



Organizational skills

	Frequency	Percent
0 No	304	43.9
1 Yes	388	56.1
Total	692	100.0

Organizational skills

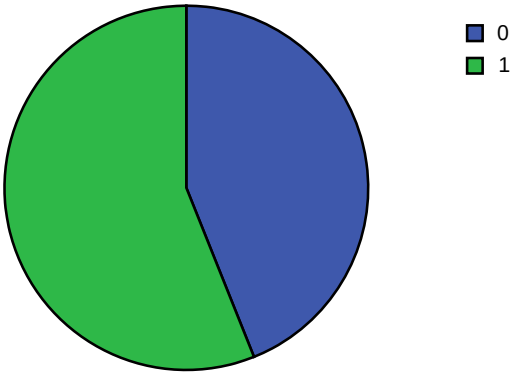

Study skills

	Frequency	Percent
0 No	191	27.6
1 Yes	501	72.4
Total	692	100.0

Study skills

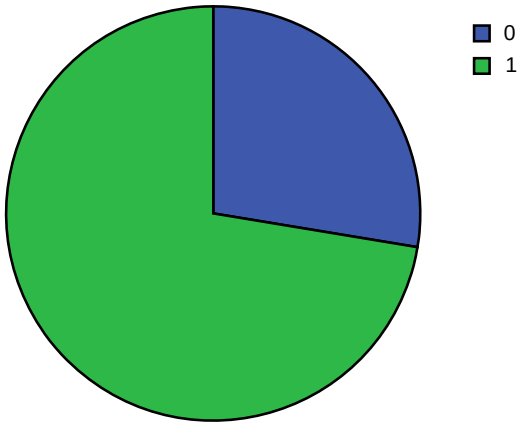

Listening skills

	Frequency	Percent
0 No	390	56.4
1 Yes	302	43.6
Total	692	100.0

Listening skills

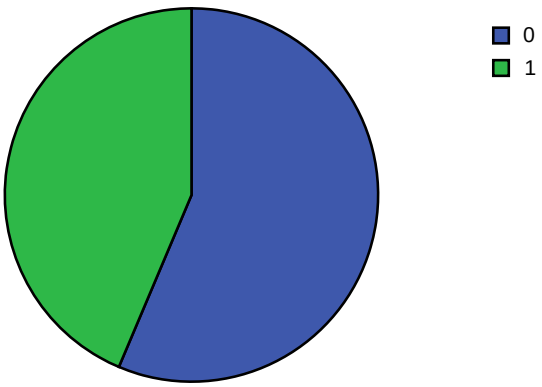

Note-taking skills

		Frequency	Percent
Valid	0 No	308	44.5
	1 Yes	384	55.5
	Total	692	100.0

Note-taking skills

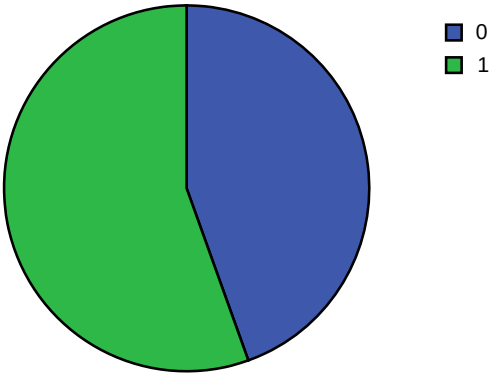

Time management skills

		Frequency	Percent
	0 No	256	37.0
	1 Yes	436	63.0
	Total	692	100.0

Time management skills

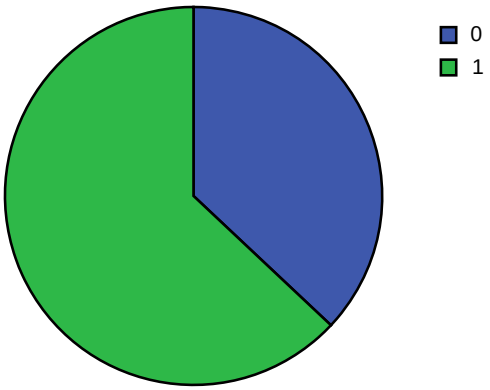

3. Would students use these services to help them learn, earn better grades, and graduate from KC?

Alcohol and/or drug counseling

	Frequency	Percent
0 No	642	92.8
1 Yes	50	7.2
Total	692	100.0

Alcohol and/or drug counseling

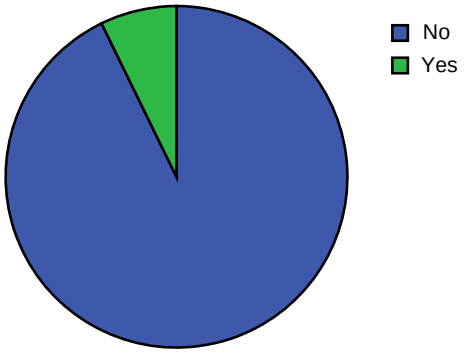

Daycare during class

	Frequency	Percent
0 No	468	67.6
1 Yes	224	32.4
Total	692	100.0

Daycare during class

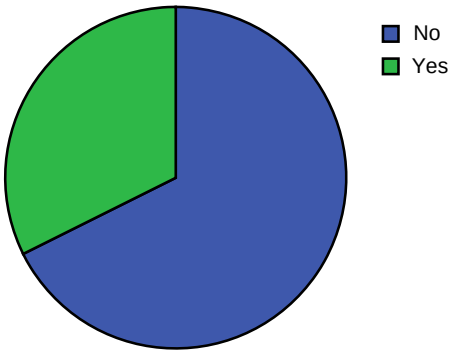

Job preparation (resume, interviews, etc.)

	Frequency	Percent
0 No	187	27.0
1 Yes	505	73.0
Total	692	100.0

More accessible hours in an unsupervised (open) computer study lab

	Frequency	Percent
0 No	297	42.9
1 Yes	395	57.1
Total	692	100.0

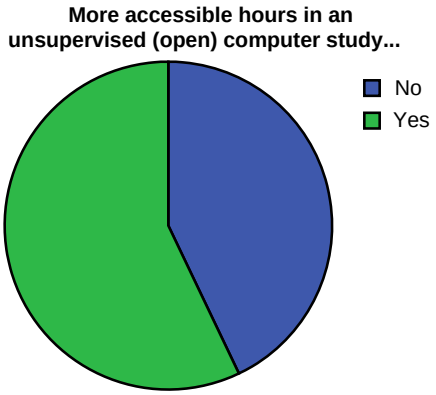

More hours in a tutorial lab

	Frequency	Percent
0 No	405	58.5
1 Yes	287	41.5
Total	692	100.0

More hours in a tutorial lab

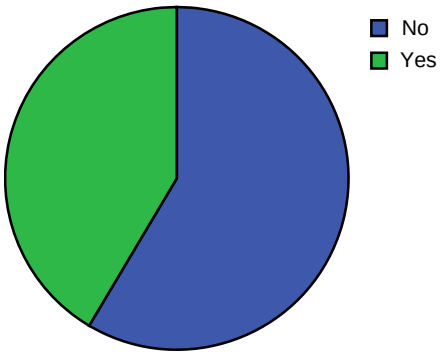

One-to-one tutoring with an instructor

	Frequency	Percent
0 No	192	27.7
1 Yes	500	72.3
Total	692	100.0

One-to-one tutoring with an instructor

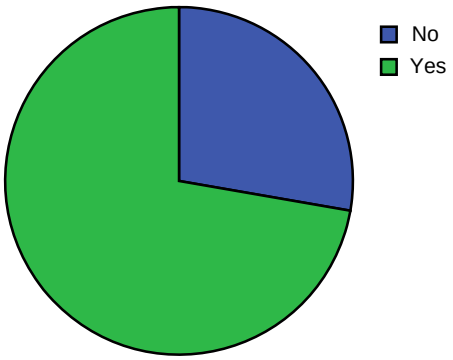

On-line tutoring

	Frequency	Percent
0 No	373	53.9
1 Yes	319	46.1
Total	692	100.0

On-line tutoring

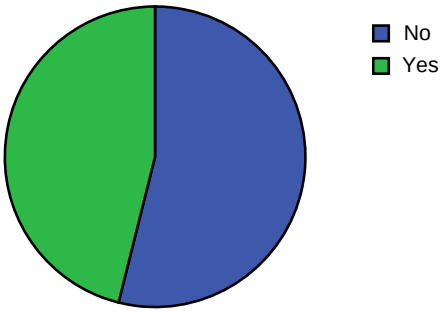

Organized information literacy class at the library

	Frequency	Percent
0 No	513	74.1
1 Yes	179	25.9
Total	692	100.0

Organized information literacy class at the library

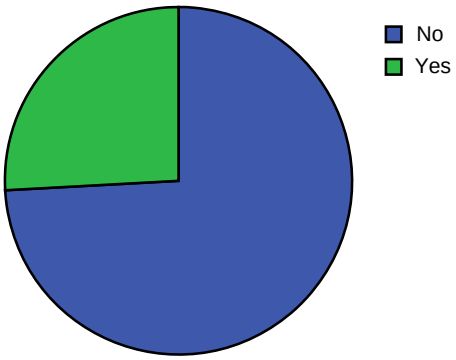

Organized group tutoring

	Frequency	Percent
0 No	341	49.3
1 Yes	351	50.7
Total	692	100.0

Organized group tutoring

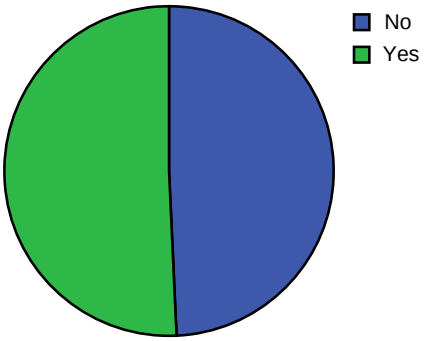

Organized peer tutoring

	Frequency	Percent
0 No	348	50.3
1 Yes	344	49.7
Total	692	100.0

Organized peer tutoring

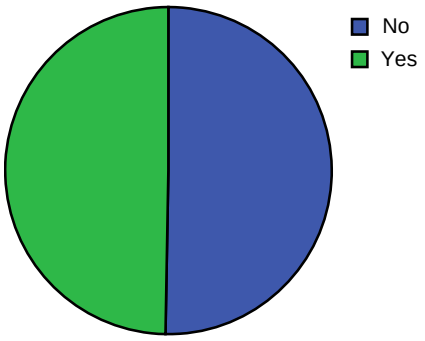

Availability of student loans

	Frequency	Percent
0 No	243	35.1
1 Yes	449	64.9
Total	692	100.0

Availability of student loans

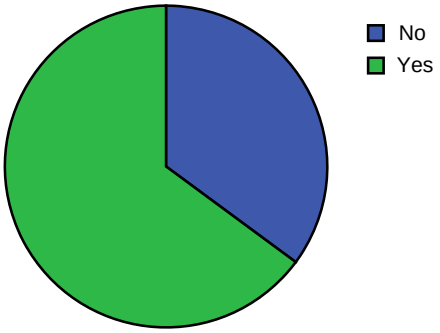

Transportation to class

	Frequency	Percent
0 No	485	70.1
1 Yes	207	29.9
Total	692	100.0

Transportation to class

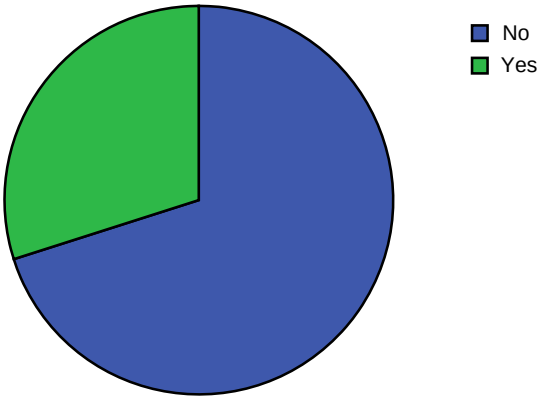

4. Student Demographic Information

My gender is:

		Frequency	Percent
Valid	0 No Answer	11	1.6
	1 Male	248	35.8
	2 Female	433	62.6
	Total	692	100.0

My gender is:

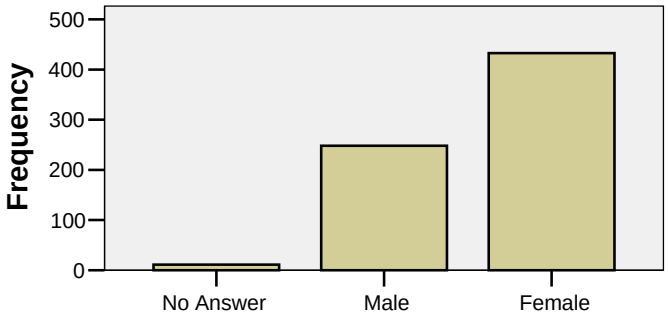

My ethnicity is:

	Frequency	Percent
0 No Answer	21	3.0
1 White, Non-Hispanic	472	68.2
2 African American	131	18.9
3 Hispanic	41	5.9
4 Asian/Pacific Islander	19	2.7
5 American Indian/Alaskan	8	1.2
Total	692	100.0

My ethnicity is:

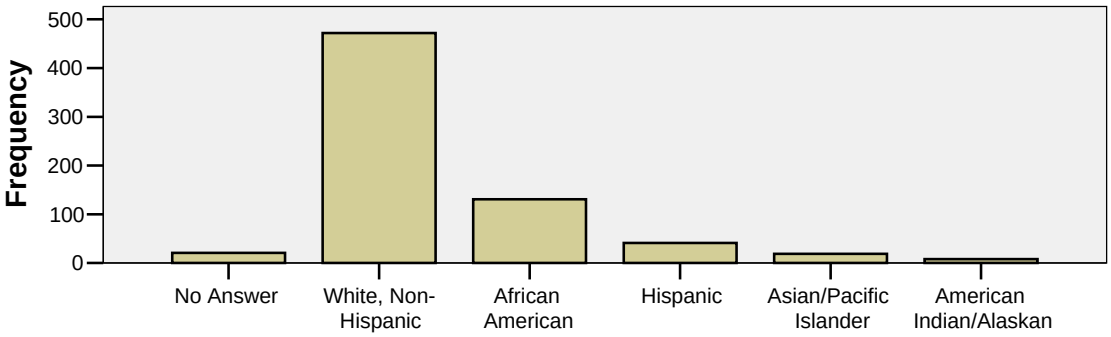

I am enrolled:

	Frequency	Percent
0 No Answer	12	1.7
1 Full-time	578	83.5
2 Part-time	102	14.7
Total	692	100.0

I am enrolled:

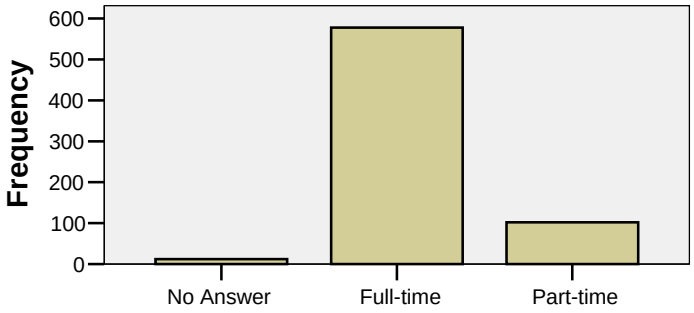

Employment:

	Frequency	Percent
0 No Answer	13	1.9
1 Full-time off campus	115	16.6
2 Part-time off campus	254	36.7
3 Full-time on campus	10	1.4
4 Part-time on campus	47	6.8
5 Both on and off campus	8	1.2
6 Not employed	245	35.4
Total	692	100.0

Employment:

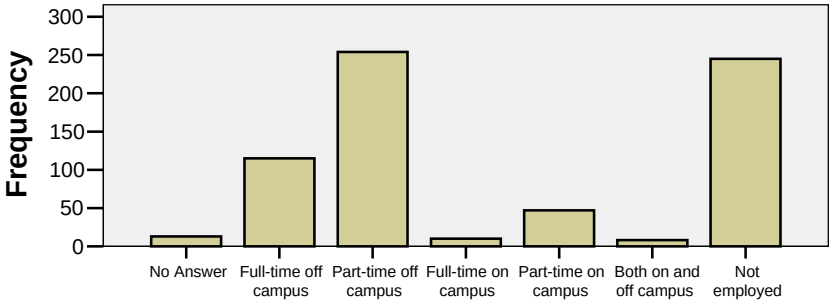

I take classes:

	Frequency	Percent
0 No Answer	12	1.7
1 In Kilgore	399	57.7
2 In Longview	155	22.4
3 In Kilgore and Longview	78	11.3
4 Distance Education	1	.1
5 Combination of the above	47	6.8
Total	692	100.0

I take classes:

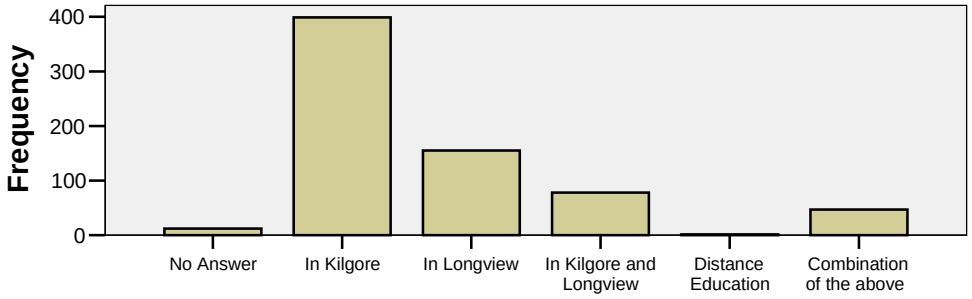

I take classes primarily:

	Frequency	Percent
0 No Answer	12	1.7
1 In the morning	606	87.6
2 In the afternoon	56	8.1
3 In the evening	12	1.7
4 Distance Education	6	.9
Total	692	100.0

I take classes primarily:

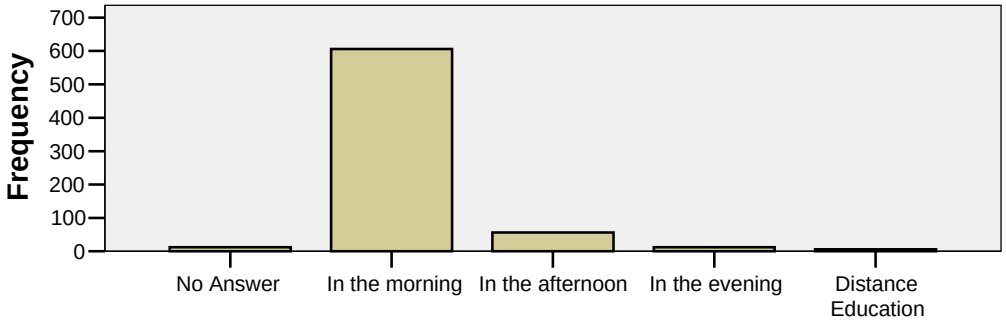

I reside:

	Frequency	Percent
0 No Answer	11	1.6
1 At permanent home address	409	59.1
2 Off campus	184	26.6
3 In residence hall	88	12.7
Total	692	100.0

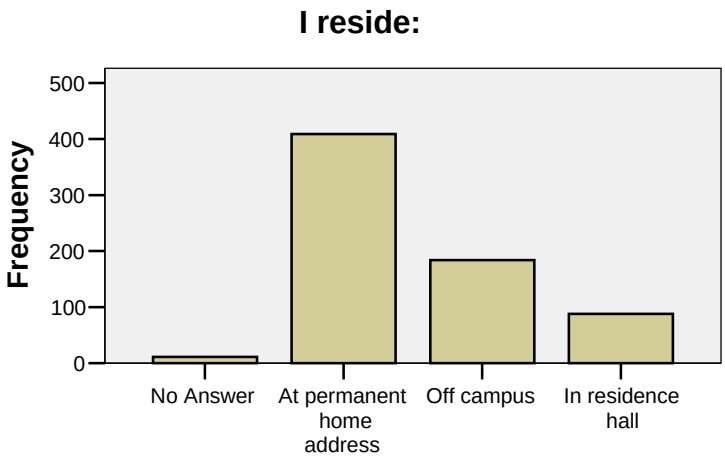

I am:

	Frequency	Percent
0 No Answer	13	1.9
1 Married with children	115	16.6
2 Married without children	36	5.2
3 Single with children	106	15.3
4 Single without children	422	61.0
Total	692	100.0

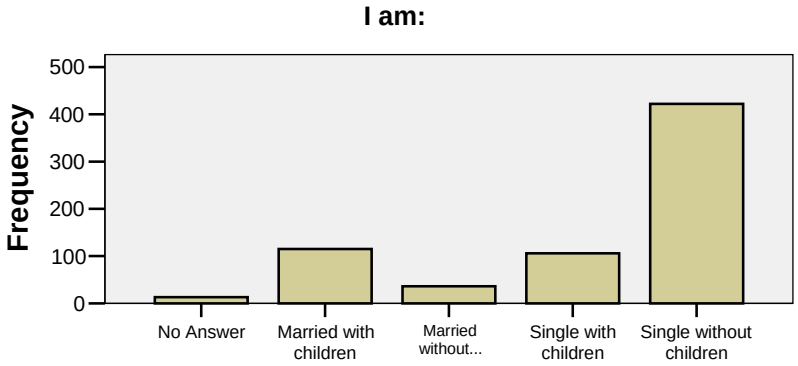

I have attended college before this semester (not including dual credit):

	Frequency	Percent
0 No	104	15.0
1 Yes	588	85.0
Total	692	100.0

I have attended college before this semester (not including dual credit):

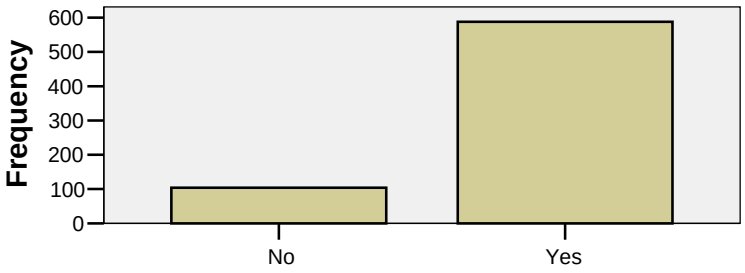

My Kilgore College GPA is:

	Frequency	Percent
0 No Answer	20	2.9
1 3.5 to 4.0	196	28.3
2 3.0 to 3.4	187	27.0
3 2.5 to 2.9	158	22.8
4 2.0 to 2.4	52	7.5
5 1.5 to 1.9	11	1.6
7 Below 1.0	1	.1
8 N/A, first semester student	67	9.7
Total	692	100.0
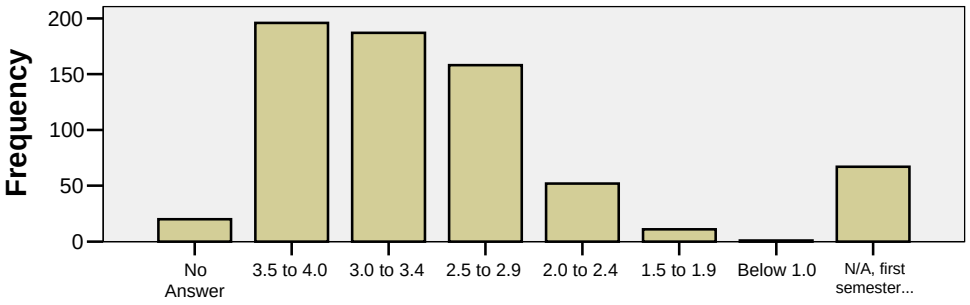
My Kilgore College GPA is: